WELLINGTON COUNTY

REAL ESTATE MARKET REPORT

JANUARY - DECEMBER 2017



ROYAL CITY REALTY

R-CITY | R-TEAM | R-NUMBERS







MARKET OVERVIEW

"WHILE UNIT SALES DIPPED FOR THE YEAR, WELLINGTON COUNTY EXPERIENCED STRONG PRICE GROWTH FOR 2017."



YTD SALES VOLUME

\$1,806,636,892

+ 14% 1

YTD AVERAGE DAYS ON MARKET

27

YTD SALES UNDER \$200K

100

YTD SALES \$200K-\$349K

593

YTD AVERAGE SALES PRICE

\$515.745.75

+ 17% 1

YTD SALES \$350K-\$549K

1577

YTD SALES \$550K-\$999K

1012

YTD SALES OVER \$1M

161

2017 YEAR TO DATE

 Unit Sales
 3443
 -4.9%

 New Listings
 4777
 + 10%

 Expired Listings
 514
 + 9.1%

 Unit Sales/Listing Ratio
 72%
 - 14%

december Numbers

SALES VOLUME + 8.5%

\$83,415,414

UNIT SALES + 0.5%

169

NEW LISTINGS + 14%

127

EXPIRED LISTINGS + 71%

84

UNIT SALES/LISTINGS RATIO - 12%

133%

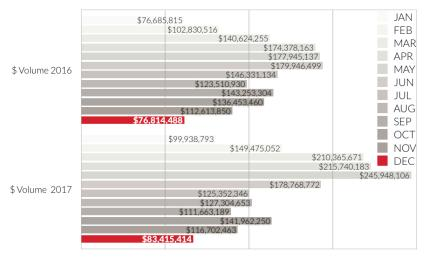


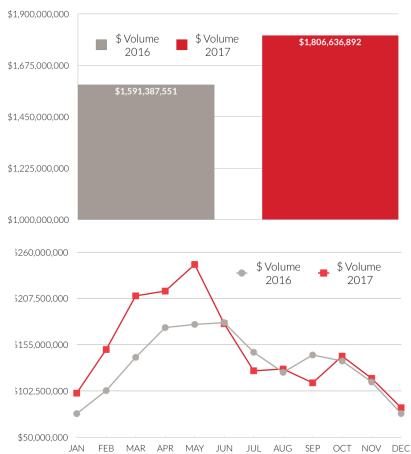




DOLLAR VOLUME

WELLINGTON COUNTY SALES YEAR TO DATE





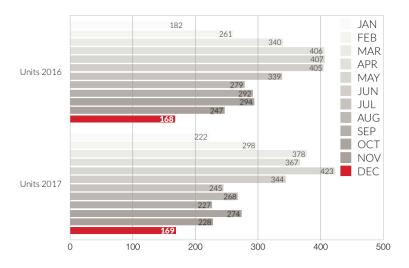


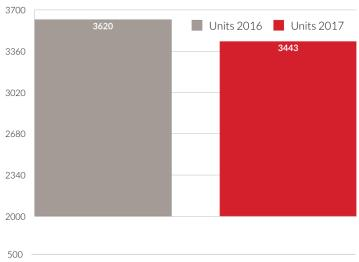




UNIT SALES

WELLINGTON COUNTY SALES YEAR TO DATE











MARKET OVERVIEW

WELLINGTON COUNTY BY PRICE BRACKET - YEAR TO DATE

-51% FROM 2016



100 UNITS SOLD



\$0 -\$199,000 **-43%** FROM 2016



593 UNITS SOLD



\$200 -\$349,000 + 5.3%

FROM 2016



1577 UNITS SOLD



\$350 -\$549,000 + 50%

FROM 2016



732 UNITS SOLD



\$550 -\$749,000 + 109%

FROM 2016



280 UNITS SOLD



\$750 -\$999.000 + 94%





161 UNITS SOLD



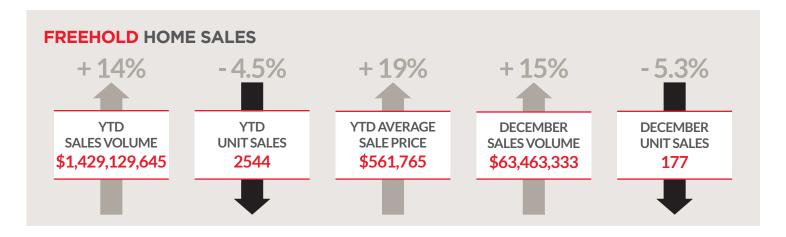






SALES

WELLINGTON COUNTY BY TYPE - YEAR TO DATE





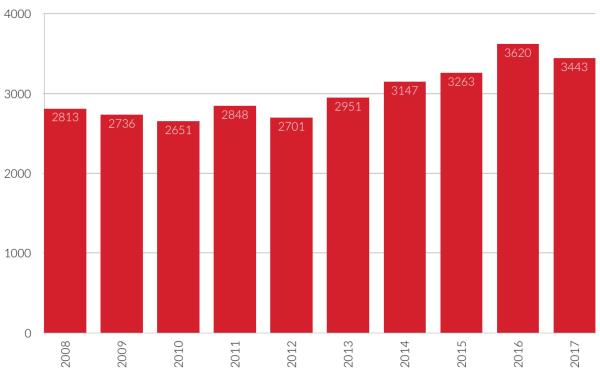






10 YEAR MARKET ANALYSIS


UNITS SOLD









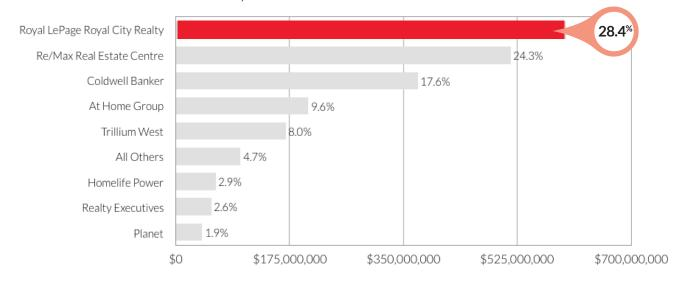


MARKET DOMINANCE

WELLINGTON COUNTY'S #1 BROKERAGE!

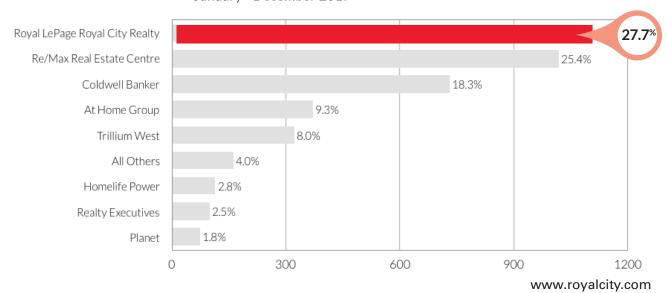
MARKET SHARE BY \$VOLUME

Listing Selling Ends Combined for GUELPH BASED COMPANIES January - December 2017



MARKET SHARE BY UNITS

Listing Selling Ends Combined for GUELPH BASED COMPANIES January - December 2017



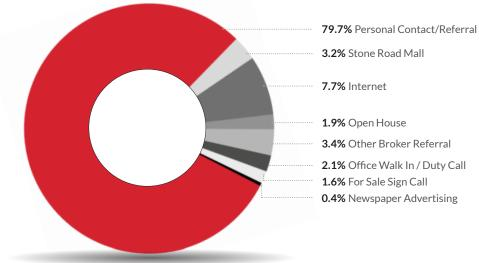




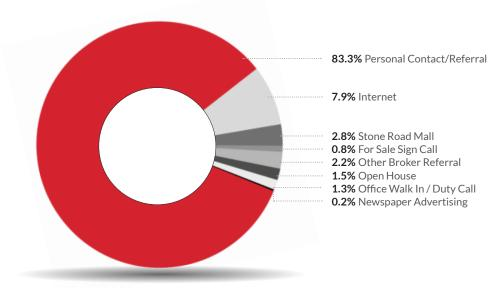


SOURCE OF BUSINESS

SOURCE OF BUYERS 2017 HOW WE'LL FIND YOUR BUYER



SOURCE OF LISTINGS 2017 WHERE OUR LISTINGS COME FROM







OUR LOCATIONS

FIVE CONVENIENT LOCATIONS TO SERVE YOU



FERGUS

Ph. 519.843.1365

840 Tower Street S., Fergus



GORDON

Ph. 519.824.9050

848 Gordon St., Suite 101, Guelph



ROCKWOOD

Ph. 519.856.9922

295 Alma St., Unit 1, Rockwood



SPEEDVALE

Ph. 519.821.6191

214 Speedvale Ave., W., Guelph



STONE ROAD MALL

Ph. 519.821.6191

35 Stone Rd., W., Guelph