WELLINGTON COUNTY REALESTATE MARKET REPORT

JANUARY - SEPTEMBER 2017



ROYAL CITY REALTY BROKERAGE

R-CITY | R-TEAM | R-NUMBERS





MARKET **OVERVIEW**

WHILE THE MARKET CONTINUES TO COOL, PRICES HOLD STEADY.



YTD SALES VOLUME \$1,467,734,080

- 21%

YTD AVERAGE DAYS ON MARKET 25

YTD SALES UNDER \$200K 81

YTD SALES \$200K-\$349K 452

2017 YEAR TO DATE

Unit Sales	2763	- 5.1%
New Listings	3983	- 2.8%
Expired Listings	309	- 4.3%
Unit Sales/Listing Ratio	69%	- 13%

YTD AVERAGE SALES PRICE \$522.753.78 +20%1

YTD SALES \$350K-\$549K 1269

YTD SALES \$550K-\$999K 823

138

YTD SALES OVER \$1M

SEPTEMBER Numbers

SALES VOLUME - 21.3% \$112,743,689

UNIT SALES - 21.9% 228

NEW LISTINGS + 28.6% 454

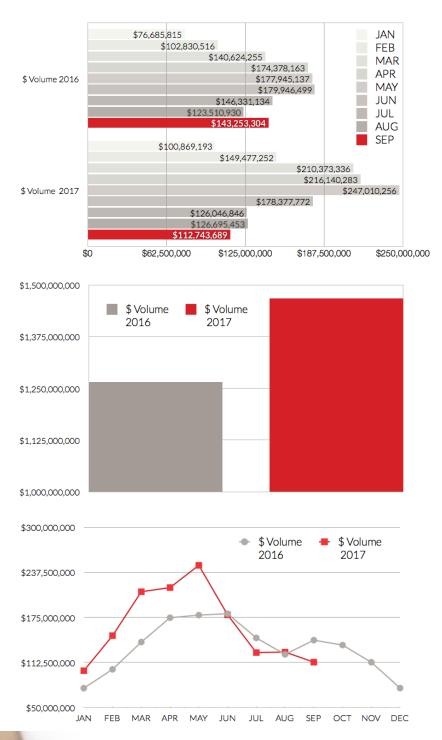
EXPIRED LISTINGS + 42.5% 57

UNIT SALES/LISTINGS RATIO - 39% 50%

ROYAL CITY REALTY

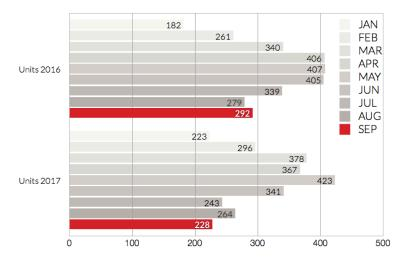


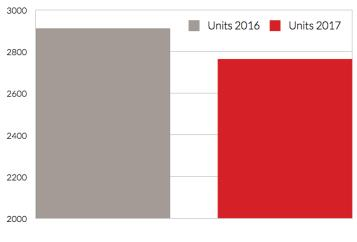
DOLLAR VOLUME WELLINGTON COUNTY SALES YEAR TO DATE

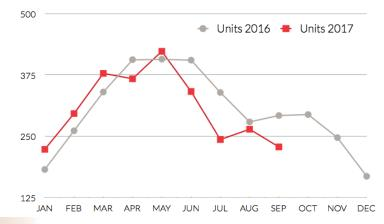


ROYAL CITY REALTY

UNIT SALES WELLINGTON COUNTY SALES YEAR TO DATE











MARKET OVERVIEW

WELLINGTON COUNTY BY PRICE BRACKET - YEAR TO DATE



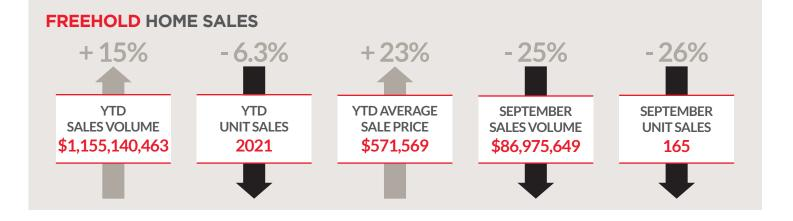






SALES

WELLINGTON COUNTY BY TYPE - YEAR TO DATE



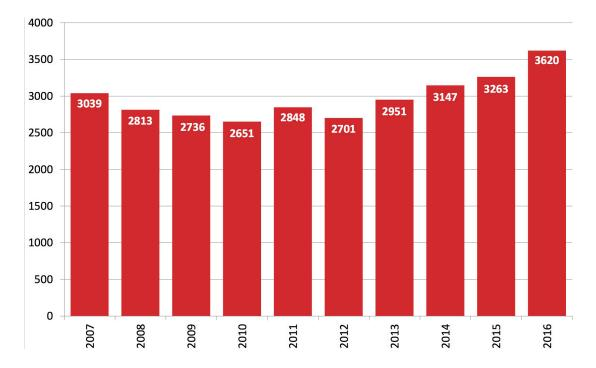
CONDOMINIUM HOME SALES








10 YEAR MARKET ANALYSIS UNITS SOLD





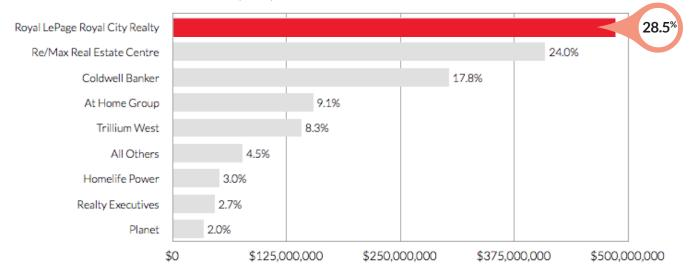
ROYAL CITY REALTY



MARKET DOMINANCE WELLINGTON COUNTY'S #1 BROKERAGE!

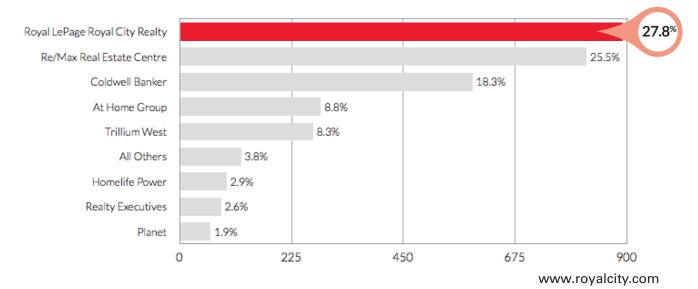
MARKET SHARE BY \$VOLUME

Listing Selling Ends Combined for GUELPH BASED COMPANIES January - September 2017



MARKET SHARE BY UNITS

Listing Selling Ends Combined for GUELPH BASED COMPANIES January - September 2017

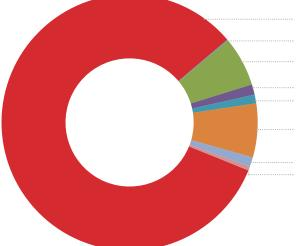


ROYAL CITY REALTY



SOURCE OF BUSINESS

SOURCE OF BUYERS 2016 HOW WE'LI FIND YOUR BUYER



77.6% Personal Contact/Referral

0.5% Newspaper

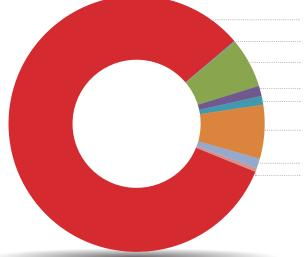
7.4% Stone Road Mall

1.1% For Sale Sign**2.5%** Open House

6.4% Internet

2.3% Other Broker Referral 2.2% Office Walk in/Duty Call

SOURCE OF LISTINGS 2016 WHERE OUR LISTINGS COME FROM



82.7% Personal Contact/Referral

0.1% Newspaper

6.3% Stone Road Mall

1.3% For Sale Sign**1.1%** Open House

6.8% Internet

1.2% Other Broker Referral **0.5%** Office Walk in/Duty Call



OUR LOCATIONS FIVE CONVENIENT LOCATIONS TO SERVE YOU



FERGUS Ph. 519.843.1365 840 Tower Street S., Fergus



GORDON Ph. 519.824.9050 848 Gordon St., Suite 101, Guelph



ROCKWOOD Ph. 519.856.9922 295 Alma St., Unit 1, Rockwood



SPEEDVALE Ph. 519.821.6191 214 Speedvale Ave., W., Guelph



STONE ROAD MALL Ph. 519.821.6191 35 Stone Rd., W., Guelph